LoPro™ Valves

Compact Vacuum Valve



The LoPro Valve has a smaller profile, is lighter, lower in cost, and easier to maintain than similar competitive valves. With its small footprint, this valve fits as easily into existing vacuum systems as well as new systems. Manufactured using superior techniques and high quality materials, the LoPro Valve is extremely durable and dependable. The LoPro Valve lifetime can extend to 1,000,000 cycles under clean conditions, greatly increasing system uptime. A formed stainless steel bellows prevents outgassing, virtual leaks, and particle entrapment between bellows convolutions and extends the LoPro Valve's life cycle. The bellows' stroke length is optimized to assure a longer cycle life while maintaining a high conductance.

Another standard feature is a Tungsten Inert Gas (TIG) fusion-welded, bead-blasted body made of high grade, corrosion resistant, 304 stainless steel for significantly fewer entrapment areas, resulting in less contaminant build-up. In the event of power or air loss, the pneumatic LoPro Valve will automatically spring to close. Actuation can be pneumatic or manual.

The LoPro Valve is available in both angle and inline versions. Port sizes include outside diameters of 1, 1½, and 2 inches and standard port interfaces include KF flanges, CF flanges, and weld stubs. For leak-tight operation, elastomer seals are available in Viton® for typical vacuum operating conditions, in Kalrez® or Chemraz® for higher temperature conditions and increased chemical resistance, and in Buna-N or Silicone.

Options for the LoPro Valve include an air solenoid for electropneumatic control of the valve and a limit switch assembly for remote indication of its position. LoPro Valves with faster actuation times than those listed in the specifications are available by special request. The LoPro Valve is designed for high performance in gauge or system isolation. It is ideally suited in applications such as semiconductor manufacturing, process industries, high energy physics research, and thin film deposition.

Product Features

- Bellows-sealed poppet valve
- Formed bellows for less particle trapping and longer cycle life
- Spring-to-close, air-to-open pneumatic valve
- Manual version available
- Greater sealing force provides better seal integrity in contaminated conditions
- Angle or inline option
- Available in port diameters of 1, 1 1/2, and 2 inches
- Choice of KF flanges, CF flanges, or weld stubs
- Assorted seal options to meet process needs



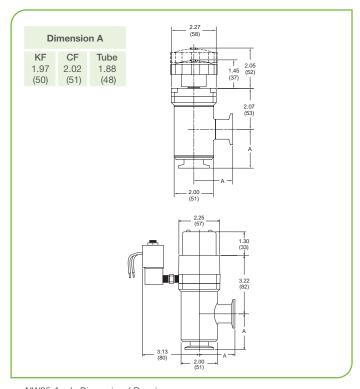
Key Benefits

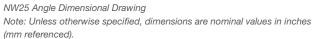
- Improved square cap design for ease of maintenance
- Compact, low profile
- High purity, corrosion resistant, 304 stainless steel body
- May easily be accommodated into existing sys-

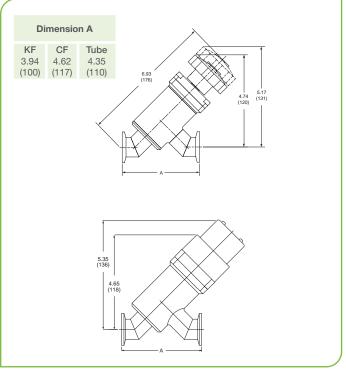
Specifications	
Vacuum Range	Atmosphere to 1.0 x 10 ⁻⁹ Torr
Cylinder Air Pressure	90 psig ± 30 psig
Helium Leak Rate	1.0 x 10 ⁻⁹ std cc/sec
Maximum Bakeout Temperature	150°C
Limit Switch Rating	5A - 250 VAC
Single Pole, Single Throw	5A - 30 VDC
Typical Life	1,000,000 cycles

	NW25	NW40	NW50		
Port Size in. (NW)	1.0 (25)	1.5 (40)	2.0 (50)		
Weight ISO-KF, Pneumatic lb. (kg)					
Angle	• 1.6 (0.7)	• 3.0 (1.4)	• 5.4 (2.5)		
Inline	• 1.9 (0.9)	• 3.1 (1.4)	• 6.4 (2.9)		
Cylinder Volume in ³ (cm ³)	1.2 (20)	2.2 (36)	6.4 (105)		
Actuation Time at 100 psi: opening (closing)	0.12 sec (0.18 sec)	0.27 sec (0.53 sec)	0.45 sec (1.13 sec)		
Blow-By Pressure psia	80	50	45		
Maximum Internal Spring Closing Pressure psia	43	60	38		

Dimensional Drawings: Angle and Inline



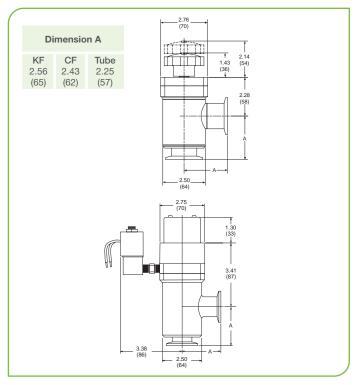




NW25 Inline Dimensional Drawing

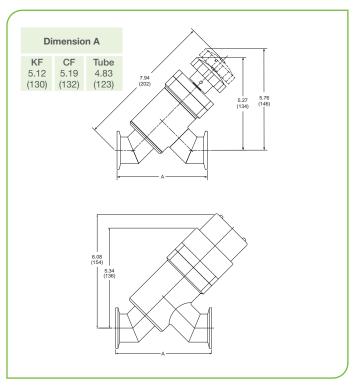
Note: Unless otherwise specified, dimensions are nominal values in inches (mm referenced).





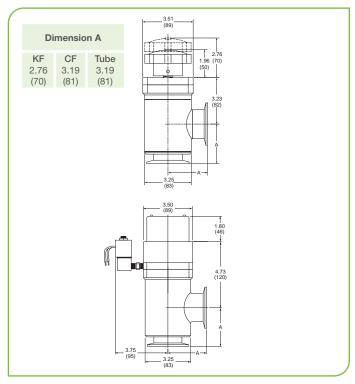
NW40 Angle Dimensional Drawing

Note: Unless otherwise specified, dimensions are nominal values in inches (mm referenced).



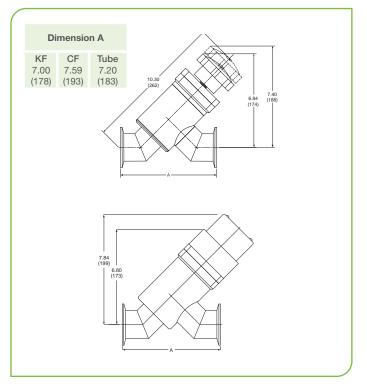
NW40 Inline Dimensional Drawing

Note: Unless otherwise specified, dimensions are nominal values in inches (mm referenced).



NW50 Angle Dimensional Drawing

Note: Unless otherwise specified, dimensions are nominal values in inches (mm referenced).



NW50 Inline Dimensional Drawing

Note: Unless otherwise specified, dimensions are nominal values in inches (mm referenced).



LoPro Valve Ordering Information	NW25		NW50		
Body Configuration (LPV1-XX-XX)	 LPV1-25-AK KF 25 Angle LPV1-25-IK KF 25 Inline LPV1-25-AC CF 2 1/8" Angle LPV1-25-IC CF 2 1/8" Inline LPV1-25-AT 1" Tube Angle LPV1-25-IT 1" Tube Inline 	 LPV1-40-AK KF 40 Angle LPV1-40-IK KF 40 Inline LPV1-40-AC CF 2 3/4" Angle LPV1-40-IC CF 2 3/4" Inline LPV1-40-AT 1 1/2" Tube Angle LPV1-40-IT 1 1/2" Tube Inline 	 LPV1-50-AK KF 50 Angle LPV1-50-IK KF 50 Inline LPV1-50-AC CF 3 3/8" Angle LPV1-50-IC CF 3 3/8" Inline LPV1-50-AT 2" Tube Angle LPV1-50-IT 2" Tube Inline 		
Actuator Type (-X)	C Normally Closed	• M Manual	-		
Limit Switch (X)	L With Limit Switch	N No Limit Switch			
Seal Type (X)	• V Viton • B Buna-N	S SilconeK Kalrez	• Z Chemraz		
O-Ring Configuration (X)	S Standard	N Manual			
Pneumatic Solenoid Voltage (-XXX)	12D 12VDC24D 24VDC24A 24VAC 50/60 Hz	 100 100VAC 50 Hz 120 120VAC 50/60 Hz 208 208VAC 50/60 Hz 	• 240 220VAC 50/60 Hz • None 1/8" NPT-F		

Spare Parts								
Port Siz	e in.	Pneumatic Valve Internals Viton Seals		Manual Valve Internals Viton Seals		Limit Switch		
1.0 (25)1.5 (40)2.0 (50)		• 100010103 • 100		• 100010128 • 100010129 • 100010130	• 100010129		0002227 0002228 0002229	
Replacement Solenoid Valves								
		Voltage and Frequency		,	Watts		Part Number	
	 24VAC 50/60 Hz 24VDC 12 VDC 120VAC 50/60 Hz 208VAC 50/60 Hz 220VAC 50/60 Hz 			 6.0 7.0 7.0 7.5 7.5 7.5 		 100008164 100008163 100008539 100008165 100008166 100008167 		
Seal Set								
Port Size in.	Viton		Buna-N		Silicone	Kalrez		Chemraz
1.0 (25)1.5 (40)2.0 (50)	100002224100002225100002226		100002215100002216100002217	•		100002218100002219100002220		100009145100009146100009147



LoPro Valves_11/20

MKS products provided subject to the US Export Regulations. Export, re-export, diversion or transfer contrary to US law (and $local\ country\ law)\ is\ prohibited.\ mksinst^{\tiny{1}}\ and\ LoPro^{\tiny{1}}\ are\ trademarks\ of\ MKS\ Instruments,\ Inc.\ or\ a\ subsidiary\ of\ MKS$ Instruments, Inc. All other trademarks cited herein are the property of their respective owners.