Cleanline®

Foreline Plasma Clean System



The MKS Cleanline® Foreline Plasma Clean System increases tool uptime and productivity by continuously removing process byproducts and deposits from CVD and Etch system pumping lines. This novel approach to foreline cleaning delivers atomic fluorine radicals from NF₃ or O₂ chemistry straight to where process deposits build up, such that they are immediately removed and do not accumulate.

m and the plasma source can operate at typical foreline temperatures. This system is designed to be completely passive when not powered.

US Patents: 10535506 and 10337105 For additional patents visit www.mks.com/patents

Product Features

- Reactivates atomic fluorine concentration in foreline to remove powder byproduct
- Cleaning performance ~ 1 μm of SiO₂ powder removed, over 1 meter of pipe, in 1 minute
- Conductance is equivalent to an open section of pipe for full process transparency
- Plasma source can be heated to 150°C
- Reliable ignition in process gas



The Cleanline system can be installed anywhere in the

geometry matches the conductance of standard piping

vacuum line, including at the chamber outlet, where

it can improve particle performance. The internal

Key Benefits

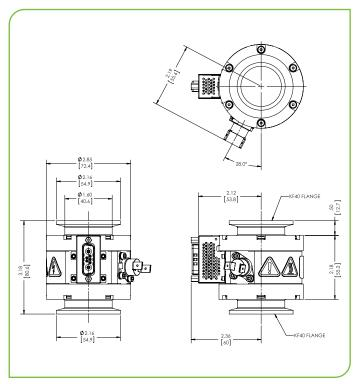
- Increase tool uptime and productivity by avoiding foreline preventative maintenance
- Improve particle performance by continuously cleaning the foreline that is closest to the chamber
- Improve chamber matching and wafer-to-wafer matching with a consistently clean foreline
- Reduce EH&S hazards associated with manual foreline cleaning and maintenance
- Operates simultaneously with chamber clean to enable foreline cleaning with no additional NF₃ consumption

Specifications

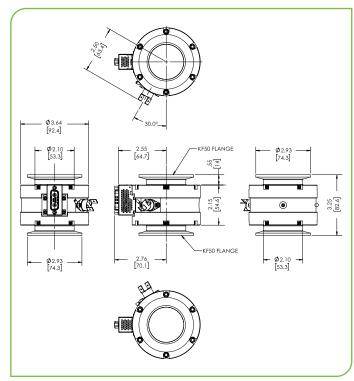
	KF40	KF50	ISO 80 mm
Wetted Materials	 316L Stainless Aluminum Nitride Kalrez® 9500 	316L StainlessAluminum NitrideKalrez® 9500	 6061-T6 Aluminum Aluminum Nitride Kalrez® 9500
Flanges	KF40	KF 50	ISO80
Length	3.175'' [80.6 mm]	3.25'' [82.5 mm]	7.15'' [181.6 mm]
Inner Diameter	1.41'' [35.8 mm] (same as KF40 pipe)	2.10'' [35.8mm] (Same as KF50 pipe)	2.86" [72.64 mm] (same as ISO 80mm pipe)
Max Mechanical Axial Force	200 lbf Tensile or Compressive		
Weight	2 lbs	3.6 lbs	9.5 lbs
Max Mechanical Moment	100 ft*lbf	100 ft*lbf	200 ft*lbf
Max Operating Temperature	< 150°C		
Gas Input: NF ₃ or F ₂ (with matching Argon flow)	< 3 slm	< 5 slm	< 6 slm
Operating Pressure Range	0.15 - 3 Torr	0.15 – 3 Torr	0.25 – 5 Torr
Plasma Power (fixed)	50 W	50 W	200 W
Plasma Ignition	Any condition within Operating Flow and Pressure window; Optionally 100% Argon (0.25 – 5 Torr, < 6 slm)		
Typical Pipe Clean Rate	 Up to 20 mg/min SiO₂ powder ~60 sec/meter of 40mm pipe/µm of SiO₂ powder 	 Up to 20 mg/min SiO₂ powder ~ 60 sec / meter of 50mm pipe / µm of SiO₂ powder 	 Up to 100 mg/min SiO₂ powder ~60 sec/meter of 80mm pipe/µm of SiO₂ powder
Typical Electrode Lifetime	2000 RF Hours		
Helium Leak Rate	1 e ⁻⁹ atm*cc/sec		
Compliance	• CE • RoHS 2021 • SEMI S2		



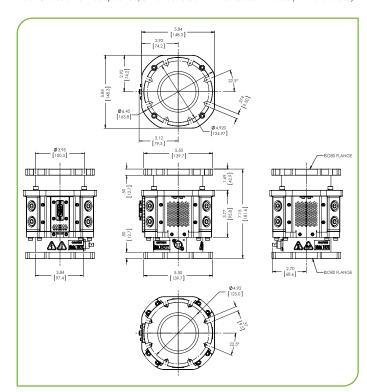
Dimensional Drawings: 40 mm, 50 mm and 80 mm



40 mm Plasma Source Dimensional Drawing. Shown with KF40 flanges. Note: Unless otherwise specified, dimensions are nominal values in inches (mm referenced).



50 mm Plasma Source Dimensional Drawing. Shown with KF50 flanges. Note: Unless otherwise specified, dimensions are nominal values in inches (mm referenced).



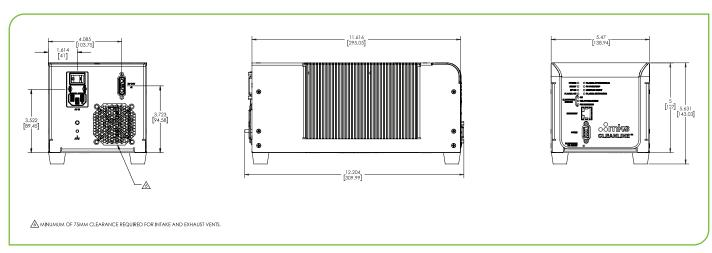
80 mm Plasma Source Dimensional Drawing. Shown with ISO80 flanges. Note: Unless otherwise specified, dimensions are nominal values in inches (mm referenced).



Specifications: Power Supply/Controller

	Power Supply Controller	
Dimensions	5.5" W x 5" H x 12" D [139.7 mm W x 127 mm H x 304.8 mm D]	
Input Power	 100 – 132 VAC 50/60 Hz 6A Service (400W typical) 200 – 264 VAC 50/60 Hz, 6A Service (switch selectable) 	
Ambient Temperature	10° – 40°C Non-condensing	
Weight	10 lbs	
Cooling	Air Cooled, Rear Panel Fan (requires 2" of clearance)	
RF Output	1 Mhz	
Interface	24 VDC Discrete Logic Input: Plasma On Command Output: Ready, RF On, Plasma On, Plasma Fault	
Diagnostics	Ethernet Web Page Diagnostics via Front Panel RJ45	

Dimensional Drawing: Power Supply/Controller



Note: Unless otherwise specified, dimensions are nominal values in inches (mm referenced).



Cleanline_11/23

©2022-2023 MKS Instruments, Inc.

Specifications are subject to change without notice.

MKS products provided subject to the US Export Regulations. Export, re-export, diversion or transfer contrary to US law (and local country law) is prohibited. Cleanline® is a registered trademark of MKS Instruments, Inc., Andover, MA. All other trademarks cited herein are the property of their respective owners.